


NC 100/200/300/400 Series
0.1 Hz to 110 GHz



## **Noise Diodes**

Noisecom's noise diodes are the fundamental building blocks of all noise systems. They are hand-picked for performance characteristics that make them ideally suited to broadband noise generation with flat response.

All Noisecom noise diodes deliver symmetrical white Gaussian noise and flat output power versus frequency. The diodes are hermetically sealed and available in a wide variety of package styles. Special package configurations or screening processes are available upon request.

The NC100 and NC200 Series diodes are designed for audio and RF applications. The NC300 and NC400 Series diodes are designed for microwave applications in which a 50-ohm impedance is required.

Typical small signal impedance of the NC300 and NC400 Series is 10-20 ohms after a diode is biased. The output level is higher at low frequencies with low currents and driving the diodes with higher current results in greater output at higher frequencies.

## **Audio & VHF Types**

Model	Frequency	Operating Conditions			Minimum Output	Package
	Range	V <sub>b</sub> (V)	l <sub>op</sub>	RL (Ω)	(μV/√Hz)	
NC101	0.1 Hz - 100 kHz	7 - 10	30 - 60 μΑ	2200	3.0	DO-35
NC102	0.1 Hz - 500 kHz	7 - 10	30 - 60 μΑ	2200	3.0	DO-35
NC103	0.1 Hz - 1 MHz	7 - 10	30 - 60 μΑ	2200	3.0	DO-35
NC104	0.1 Hz - 3 MHz	7 - 10	30 - 60 μΑ	2200	3.0	DO-35
NC201	0.1 Hz - 10 MHz	7 - 10	0.2 - 0.5 mA	2200	0.1	DO-35
NC202	0.1 Hz - 25 MHz	7 - 10	0.2 - 0.5 mA	2200	0.1	DO-35
NC203	0.1 Hz - 100 MHz	7 - 10	0.2 - 0.5 mA	50	0.05	DO-35

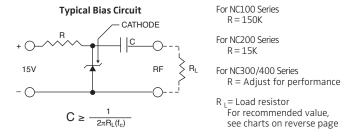
## **RF & Microwave Types**

Model	Frequency	Operating Conditions		Output	Package	
	Range	V <sub>b</sub> (V)	I <sub>op</sub> (mA)	RL (Ω)	ENR (dB)	
NC302L	10 Hz - 3 GHz	6 - 8	6	50	30 - 35	DO-35, BL, CH1
NC303	10 Hz - 8 GHz	8 - 12	8	50	30 - 35	DO-35, BL, CH1
NC303SQ	10 Hz - 10 GHz	8 - 12	8	50	30 - 35	SQ
NC303SOT	10 Hz - 10 GHz	8 - 10	8	50	30 - 35	S0T323
NC305	10 MHz - 11 GHz	8 - 12	10	50	29 - 34	BL, CH1
NC401	100 MHz - 18 GHz	8 - 12	10	50	30 - 35	C10, C50H, CH2
NC403	100 MHz - 27 GHz	8 - 12	12	50	24 - 28	C50, CH3
NC404	18 GHz - 50 GHz	8 - 12	15	50	20 - 25	C50, CH3
NC405	18 GHz - 75 GHz	8 - 12	20	50	15 - 25	C50, CH3
NC406	18 GHz - 110 GHz	8 - 12	25	50	15 - 25	C50, CH3
NC407	1 GHz - 110 GHz	8 - 12	15	50	15 - 25	В

- 1. For chip configuration, add suffix "C".
- 2. For beam lead configuration, add suffix "BL".
- 3. For C50H configuration, add suffix "H".
- 4. ESD Rating for NC401C is 1C.

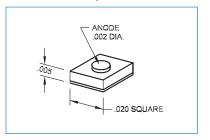
# **Specifications**

Output	White Gaussian Noise		
Operating temperature	0°C to +55°C temperature for		
	DO-35 and SOT323 Packages		
	-55°C to +125°C for all others		
Storage temperature	-65°C to +150°C		

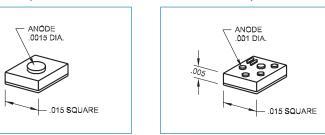


 $f_c = low frequency cut-off$ 

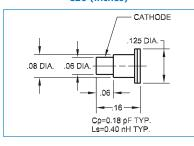
#### CH1 Chip (inches)



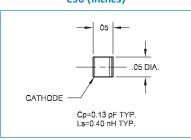
# CH2 Chip (inches)



#### C10 (inches)

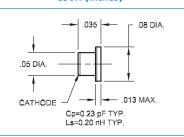


## C50 (inches)

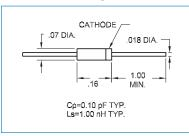


#### C50H (inches)

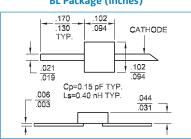
CH3 Chip (inches)



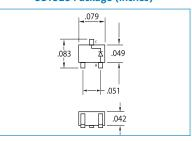
#### DO-35 Package (inches)



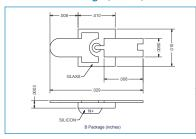
## **BL Package (inches)**



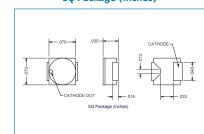
#### SOT323 Package (inches)



# B Package (inches)



## **SQ Package (inches)**



2 3



## Wireless Telecom Group Inc.

25 Eastmans Rd Parsippany, NJ United States

Tel: +1 973 386 9696 Fax: +1 973 386 9191 www.noisecom.com

© Copyright 2014 All rights reserved.

N/NC100200300400/0314/EN Note: Specifications, terms and conditions are subject to change without prior notice.